2009-10 undergraduate profile

Transfers

Transfers

45%

55%

3%

<1%

28%

16% 35%

6%

12%

22

Transfers

Transfers

35% 36%

29%

72%

54%

11%

2%

2%

3%

1%

9%

18%

Transfers

Freshmen

Freshmen

42%

58%

4%

<1%

40%

17%

32%

3%

3%

18

Freshmen

Freshmen

Freshmen

50%

33%

17%

61%

35%

11%

4%

4%

7%

7%

3%

29%

New Freshmen and Transfers

GENDER

Male

White

AGE

Average

Female

ETHNICITY

African American/Black

Am Indian/AK Native

Asian/Pacific Islander

Chicano/Latino

Other Domestic

FIRST LANGUAGE

English and another

Another language only

GEOGRAPHIC ORIGIN

Los Angeles County

San Bernardino County

Orange County

Riverside Countv

San Diego County

Southern California

Rest of California

Rest of U.S.

International

English only

International

ADMISSIONS DATA	Freshmen	Transfers
Applied	55,708	16,587
Admitted	12,179	5,261
Enrolled	4,472	3,235
Admit rate	22%	32%
Yield (% admits enrolled)	37%	61%

All other statistics on this page refer to new students enrolled at UCLA in Fall 2009. Detail may not add to totals because of rounding.

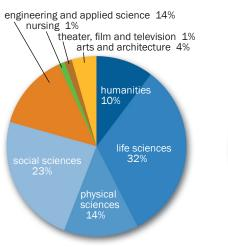
SAT SCORES for new freshmen ranged from 1750 to 2080 (25th to 75th percentile). The fully weighted high school GPA averaged 4.24. New transfer students had an average college GPA of 3.59.

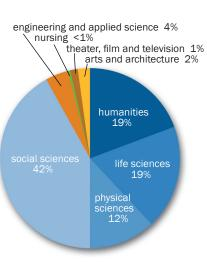
SCHOOL OF ORIGIN	Percent
Freshmen	
Los Angeles County Public	29%
Los Angeles County Private	6%
Other California Public	48%
Other California Private	7%
Outside California/Unknown	11%
Transfers	
California Community College	91%
University of California	5%
California State University	1%
California Private	<1%
Outside California/Unknown	3%

6	

The academic excellence of my classes and the professors themselves were the best part of my experience. Being able to learn from influential people in the field was the reason I chose UCLA in the first place and I was not disappointed.







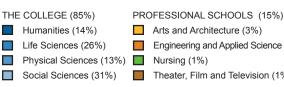


Bruin Walk is the main throughway for students going to class, activities, or the residence halls. Photograph by Stephanie Diani.

UCLA students begin their undergraduate careers with unique educational experiences and opportunties to focus on special topics in small classes. Fiat Lux seminars, for example, give freshmen the opportunity to interact with faculty in their fields of expertise. These focused discussions help students develop essential critical thinking skills with a small group of peers.

Freshman Cluster courses bring a team-teaching approach to interdisciplinary topics such as "The Global Environment" or "Interracial Dynamics in American Culture." These courses culminate in a Spring Quarter seminar, giving students another small-class environment where they can explore subjects in depth.

FIELDS OF STUDY - NEW UNDERGRADUATES



- Engineering and Applied Science (10%)
- Nursing (1%)
- Theater, Film and Television (1%)

New Freshmen

New Transfers

milestones in the life of a UCLA undergraduate

31% enroll in a Fiat Lux seminar

30% complete a 3-course Cluster sequence

entering from high school

27% attend UCLA Summer Sessions between 1st and 2nd years

Year 1

entering as transfers

14% attend UCLA Summer Sessions just before the 1st Fall Quarter

Year 2

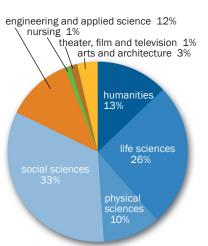
97% of students return for the 2nd Fall Quarter 87% have chosen a major by the end of the 2nd year 48% attend UCLA Summer Sessions between 2nd and 3rd years Year 1 First-year transfe Approximately 11 Program befor 55% attend UCLA

Year 3 92% of students of Approximately 40 Program befor 52% attend UCLA



Student study group. Photograph by Stephanie Diani.

My most meaningful learning experience at UCLA has come from my time performing undergraduate research. Not only have I learned to apply my biochemistry course material to practical situations, but I have also been challenged to think creatively to solve problems, and have grown to understand what it means to become invested in your work.



minors

More than one quarter of undergraduates declare a minor. Declaring a minor allows students to gain in-depth knowledge about a subject outside their major without the level of coursework required by a second major.

More than 80 minors are available, ranging from Conservation Biology to Russian Studies. The Schools of Art and Architecture and Theater, Film and Television offer minors in addition to their full undergraduate major programs.

majors

MOST POPULAR MAJORS	Percent
Psychology	9%
Economics	8%
Political Science	6%
Ecology and Evolutionary Biology	5%
Chemistry and Biochemistry	5%
History	4%
English	4%
Physiological Science	3%
Sociology	3%
Electrical Engineering	3%
Mechanical and Aerospace Engineering	3%
Mathematics	2%
Anthropology	2%
Computer Science	2%
Microbiology, Immunology, and Molecular Genetics	2%

Some minors give students a chance to take classes and explore topics with faculty in professional schools that do not offer undergraduate majors, i.e., the Schools of Management, Education, Public Health, and Public Affairs. Others are interdisciplinary programs designed by faculty from different departments. These include Society and Genetics, Civic Engagement, Disability Studies, Gerontology, and Social Thought.

time outside the classroom

In a 2008 survey, UCLA undergraduates reported how they spent time outside the classroom.

- 63% participated in student clubs or organizations; 28% were active more than 4 hours a week
- 54% performed community service or volunteer activities; 16% spent more than 5 hours a week on service activities
- 85% engaged in some form of physical exercise or recreational sports; 36% exercised more than 5 hours each week
- 61% worked for pay; 30% did paid work related to their academic interests

FIELDS OF STUDY



- Engineering and Applied Science
- Nursing
- Theater, Film and Television

independent study and small classes

STUDENTS ENROLLED

Fiat Lux freshman seminar courses	2,129
Upper division research courses	3,589

LEARNING OUTSIDE THE CLASSROOM

Community and corporate internships	767
Study abroad (all programs)	1,491
Washington, D.C. and Sacramento programs	98

All Undergraduates

s make up 42% of all students at the junior level 5 students will participate in the Education Abroad e graduating, usually in junior or senior year 5 Summer Sessions between 1st and 2nd years

eturn for the 3rd Fall Quarter

0 students will participate in the Education Abroad re graduating, usually in junior or senior year & Summer Sessions between 3rd and 4th years

Year 2

95% of students return for the 2nd Fall Quarter 38% attend UCLA Summer Sessions in the 2nd summer 58% graduate by the end of the 2nd summer

Year 4

90% of students return for the 4th Fall Quarter 26% attend UCLA Summer Sessions in the 4th summer 69% graduate by the end of the 4th summer

Year 3

86% graduate by the end of the 3rd summer 92% eventually graduate

Year 5

88% graduate by the end of the 5th summer 92% eventually graduate

All UCLA Undergraduates

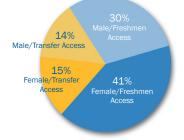
COLLEGE OF LETTERS AND SCIENCE	Undergrad	Grad
Humanities	3,124	615 473
Life Sciences Physical Sciences	6,709 2,793	473 825
Social Sciences	2,793	777
International Institute	728	81
Institute of the Environment	202	01
General	250	
TOTAL COLLEGE	21,949	2,770
PROFESSIONAL SCHOOLS		
Arts and Architecture	931	402
Education and Info Studies		934
Engineering and Applied Sci	3,193	1,625
Law		1,066
Management		1,839
Public Affairs	270	487
Theater, Film and Television TOTAL PROF SCHOOLS	370 4.494	373 6,745
TOTAL FROM SCHOOLS	-,-5-	0,745
GENERAL CAMPUS	26,442	9,515
(College and Prof Schools)		
HEALTH SCIENCES		
Dentistry		402
Medicine	0.15	959
Nursing	245	363
Public Health Interns and Residents		644
TOTAL HEALTH SCIENCES	245	1,434 3,782
IVIAL REALIN SCIENCES	240	3,102
UCLA TOTAL	26,687	13,297

LIVING ARRANGEMENTS	Percent
University-owned housing	39%
Fraternity/Sorority housing	6%
Other	55%
New freshmen in university housing	93%
New transfers in university housing	34%
ETHNICITY	Percent
African American/Black	4%
Am Indian/AK Native	<1%
Asian/Pacific Islander	32%
Chicano/Latino	13%
White	35%
Other Domestic	7%
International	8%
GENDER	Percent
Male	45%
Female	55%

transfers

Transfer students account for 42% of new undergraduates and 29% of all undergraduates enrolled at UCLA—by far the highest proportion of any campus in the UC system. Academic outcomes for UCLA transfer students are comparable to those for students who enter directly from high school: 92% graduate, with an average GPA of 3.23 in UC courses.

> Studying abroad through EAP was the most meaningful learning experience I had in college because I not only learned more about my field and another part of the world, but I learned more about myself and my strengths than I ever could have at home.



Gender of all undergraduates in Fall 2009 by their status when they first enrolled

expenses

2009-10 IN-STATE BUDGET	\$ 27,109
Fees	8,851
Room and board	13,314
Books and other supplies	1,599
Transportation	909
Personal expenses	1,551
Health insurance	885

2009-10 OUT-OF-STATE BUDGET

DODULI	↓↓↓↓↓
Tuition	22,021
Fees	9,547
Room and board	13,314
Books and other supplies	1,599
Transportation	909
Personal expenses	1,551
Health insurance	885

\$ 49 826

financial aid

In the past year, 14,364 students applied for need-based financial aid. Of those, 12,013 were awarded some need-based scholarship or grant aid, out of which 3,531 had their calculated need fully met. The average financial aid package for full-time undergraduates was \$15,646, and the average need-based scholarship and grant award was \$12,777.

Many new students take on substantial financial responsibility and receive financial support for their education. More than half of new students plan to work during college, and 35% of domestic undergraduates receive Pell grants.

On September 22, 2009, more than 4,600 students, project leaders, and task captains participated in UCLA Volunteer Day. These volunteers from the Griffith Park group spent the day helping to repair hiking trails and clear fire hazards.



capstone

By senior year, many students are engaged in capstone courses that challenge them to apply what they have learned to advanced problems, such as design work in engineering, honors theses in the humanities and social sciences, creative work in the arts, and laboratory research in the sciences.

summer

UCLA Summer Sessions plays an important role in student progress toward graduation. More than 80% of all UCLA undergraduates complete at least one Summer Sessions course as part of their undergraduate careers.

On average, UCLA undergraduates who enter as freshmen register for 12.2 academic quarters (Fall, Winter, Spring) and spend 2.1 summers taking classes in Summer Sessions before graduating. Undergraduates who enter as transfers register on average for 6.7 academic guarters and spend 1.6 summers taking classes.

graduation & time to degree

11,194

DEGREES AWARDED

Bachelor's degrees	7,193
Master's degrees	2,620
Doctoral degrees	760
First Professional degrees	621

Note: Degrees awarded from July 1, 2008 through June 30, 2009

FRESHMEN

69% graduate in 4 years or less 88% within 5 years 89% within 6 years 92% eventually graduate

TRANSFERS 58% graduate in 2 years or less 86% within 3 years 89% within 4 years 92% eventually graduate

Learning about myself was the most important thing I will take from UCLA, as cliché as that may sound. I learned to be more mature and take more chances, I learned how to study better and how to manage my time, I learned that everyone makes mistakes and that it is a part of the learning experience to do so, and I learned how to be independent and rely on myself.

post-baccalaureate study

UCLA brings together highly motivated students from diverse backgrounds. New students are already preparing for post-graduate education: 91% of freshmen and 83% of transfers begin their undergraduate careers with the intention of earning a graduate degree.

Six-year graduation rates for freshmen and fouryear graduate rates for transfers are both 89%, reflecting this commitment to academic success.

> Each quarter when exams are done, I reflect back and see how much I have grown intellectually since I transferred. I have learned so much and that's what makes the entire experience meaningful.

A recent survey of earned degrees shows that at least 35 percent of students who graduate from UCLA earn a graduate degree within 7 years of receiving their undergraduate degree. They attended the following institutions:

California Public Institution	37%
UCLA	19%
Other UC campus	9%
California State University	9%
California Private Institution	30%
ALL IN-STATE INSTITUTIONS	67 %
Out-of-state Public Institution	9%
Out-of-state Private Institution	24%
ALL OUT-OF-STATE INSTITUTIONS	33%

Note: These data are collected from the National Student Clearninghouse, where more than 3,000 institutions of higher education submit data. Not all institutions participate, and some students request privacy, so data reflect minimum rates of graduate school attendance for UCLA bachelors recipients.

UCLA Volunteer Day is the largest single-day civic engagement event ever held by the university, and is believed to be the nation's largest-ever universityorganized community service effort. For more information on the UCLA Volunteer Center and Volunteer Day, visit www.volunteer.ucla.edu.

In this photo, volunteers gathered at Point Dume to clean the beach.

Resources: UCLA main page www.ucla.edu

Office of Analysis and Information Management www.aim.ucla.edu

Student Affairs Information and Research Office (SAIRO) www.sairo.ucla.edu

UCLA Senior Survey www.college.ucla.edu/seniorsurvey

UCUES Survey www.universityofcalifornia.edu/studentsurvey

WASC Reaccreditation www.wasc.ucla.edu

Photograph by Vince Mitchell